

Synthetic Aperture Radar Imager

ME Team 18: Luke Baldwin, Josh Dennis, Kaylen Nollie, Desmond Pressey Sponsored by Northrop Grumman: Pete Stenger, Mike Blue Advisors: Dr. Nikhil Gupta, Dr. Dorr Campbell

Purpose

To create a structural prototype that successfully utilizes Synthetic Aperture Radar (SAR) technology to detect and image metal from a distance for use in the security industry.

What is SAR?



Synthetic Aperture Radar:

Typically, a single antenna is attached to an aircraft flying over a target zone capturing several high resolution images to create a single image map.

Typically for military use

Project Scope

Objective:

Develop a static, multi-antenna Synthetic Aperture Radar (SAR) Imager

Application:

Homeland Security - prevention of guns, knives, or dangerous objects from entering public facilities


Project Goals

Improve upon aspects of design from previous year's project:

- Lower weight
- Improve stability
- Add adjustability and flexibility to antenna horns
- Easy to access and set up

Frame Design

Extruded Aluminum (80/20) was preferred so the structure could be modified as needed.



Advantages:

- The structure is light and modular
- Gives maximum flexibility for adaptation
- Adds strength and stability
- Reduces error in readings

Advantages/Features:

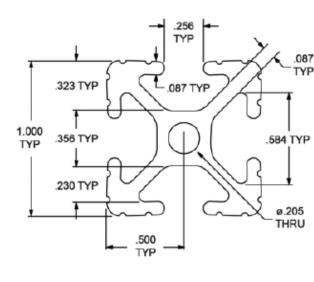
- Antennas have 3 degrees of freedom.
- Locking mechanism implemented for each degree of freedom with thumb screws
- Screw distance compatible with 80/20 rail spacing (3")

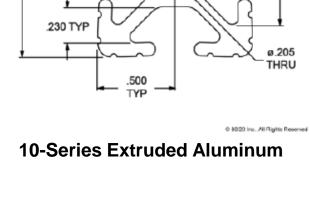
Horn Holder Design


- Ample space for movement freedom
- Keeps assembly stationary
- Easy to machine

Features:

- Weight of frame ~55lbs
- Rubber wheels
- Leveling casters







Budget Review

